

### **Table Of Contents**

Chapter 1: Introduction to ChatGPT Hacks	3
Understanding ChatGPT	4
Benefits of Using ChatGPT Hacks	5
How ChatGPT Can Enhance Your Tech Skills	9
Chapter 2: Getting Started with ChatGPT	11
Setting Up Your ChatGPT Account	12
Navigating the ChatGPT Interface	15
Customizing Your ChatGPT Experience	17
Chapter 3: Advanced ChatGPT Features	20
Using Commands and Shortcuts	21
Leveraging ChatGPT Plugins	22
Exploring Hidden ChatGPT Features	24
Chapter 4: Mind Bending ChatGPT Tips	27
Enhancing Your ChatGPT Conversations	28
Improving ChatGPT Accuracy	30
Personalizing Your ChatGPT Interactions	34
Chapter 5: ChatGPT Hacks for Tech Savvy Users	36
Integrating ChatGPT with Tech Tools	37

Automating Tasks with ChatGPT	39
Collaborating with ChatGPT in Tech Projects	41
Chapter 6: Troubleshooting ChatGPT Issues	44
Common ChatGPT Problems and Solutions	45
Dealing with ChatGPT Errors	48
Contacting ChatGPT Support	50
Chapter 7: ChatGPT Security Tips	52
Protecting Your Data Privacy with ChatGPT	53
Securing Your ChatGPT Account	55
Safeguarding Against ChatGPT Threats	57
Chapter 8: Conclusion and Future of ChatGPT Hacks	60
Recap of ChatGPT Tips and Tricks	61
Looking Ahead to the Future of ChatGPT	62
Final Thoughts on ChatGPT for Tech Savvy Users	66

01

## **Chapter 1:** Introduction to **ChatGPT Hacks**

#### **Understanding ChatGPT**

ChatGPT is a powerful tool that utilizes the latest advancements in artificial intelligence to generate human-like responses in real-time conversations. By leveraging cutting-edge language models and machine learning algorithms, ChatGPT is able to understand and respond to a wide range of queries and prompts with remarkable accuracy and fluency. For tech-savvy individuals looking to harness the full potential of ChatGPT, it is essential to understand the underlying principles and mechanics that drive this innovative technology.

At its core, ChatGPT operates on a transformer-based neural network architecture that enables it to process and analyze vast amounts of text data with lightning-fast speed and efficiency. This architecture allows ChatGPT to generate contextually relevant responses by capturing the nuances and subtleties of human language patterns. By training on diverse datasets and fine-tuning its parameters, ChatGPT continuously improves its performance and adaptability to different conversational contexts.

One key aspect of understanding ChatGPT is recognizing the importance of context in shaping the quality of its responses. ChatGPT relies on contextual cues and information from previous interactions to generate coherent and relevant replies. By maintaining a consistent flow of conversation and providing clear prompts, users can guide ChatGPT to produce more accurate and engaging responses that align with their goals and objectives. Understanding how to effectively frame questions and prompts is crucial for eliciting the desired outcomes from ChatGPT.

Another essential factor in comprehending ChatGPT is acknowledging its limitations and potential biases. While ChatGPT excels at generating human-like responses, it is not infallible and may exhibit biases or inaccuracies based on the data it has been trained on. By being aware of these limitations and actively monitoring the quality of its responses, users can mitigate potential risks and ensure that ChatGPT remains a reliable and trustworthy tool for communication. Regularly updating and refining the training data used by ChatGPT can help improve its performance and mitigate biases over time.

In summary, understanding ChatGPT requires a deep appreciation for its underlying architecture, context sensitivity, and potential limitations. By grasping these fundamental concepts and principles, tech-savvy individuals can unlock the full potential of ChatGPT and leverage its mind-bending capabilities to enhance their conversational experiences. With the right knowledge and strategies in place, users can harness the power of ChatGPT to engage in meaningful and impactful interactions that push the boundaries of what is possible with AI technology.

# Benefits of Using ChatGPT Hacks

In the world of artificial intelligence and chatbots, ChatGPT has quickly become one of the most popular tools for creating engaging and interactive conversations. For the tech savvy individuals looking to take their ChatGPT game to the next level, utilizing hacks and tricks can provide a multitude of benefits. In this subchapter, we will explore some of the key advantages of using ChatGPT hacks and how they can enhance your overall experience with this powerful tool.


One of the primary benefits of using ChatGPT hacks is the ability to customize and personalize your conversations in ways that standard usage may not allow. By implementing hacks, you can tailor the responses and interactions of your chatbot to better suit your specific needs and preferences.



This level of customization can lead to more engaging and dynamic conversations, making your chatbot stand out from the rest.


Another advantage of utilizing
ChatGPT hacks is the potential for
increased efficiency and productivity.
By incorporating time-saving hacks,
you can streamline the process of
creating and managing your chatbot,
allowing you to focus on other
important tasks. Whether it's
automating certain responses or
optimizing the flow of conversation,
hacks can help you work smarter, not
harder.

Furthermore, ChatGPT hacks can also enhance the overall user experience for both you and your audience. By implementing hacks that improve the functionality and performance of your chatbot, you can create a more seamless and enjoyable interaction for users. This can lead to increased engagement, satisfaction, and ultimately, better results for your chatbot project.



Additionally, using ChatGPT hacks can also provide a competitive edge in the rapidly evolving world of AI technology. By staying on top of the latest hacks and tricks, you can stay ahead of the curve and continue to push the boundaries of what is possible with ChatGPT. This can help you differentiate yourself in a crowded market and position yourself as a leader in the field of mind bending ChatGPT tips.

Overall, the benefits of using ChatGPT hacks are vast and varied, ranging from increased customization and efficiency to improved user experience and competitive advantage. For the tech savvy individuals looking to maximize their use of ChatGPT, exploring and implementing hacks is a worthwhile endeavor that can take your chatbot game to new heights.



#### How ChatGPT Can Enhance Your Tech Skills

As a tech-savvy individual, you are likely always on the lookout for new ways to enhance your skills and stay ahead of the curve. One tool that can help you achieve this is ChatGPT, a cutting-edge AI chatbot that can provide you with valuable insights and information on a wide range of topics. In this subchapter, we will explore how ChatGPT can enhance your tech skills and help you unlock your full potential.

One of the key ways in which ChatGPT can enhance your tech skills is by providing you with instant access to a wealth of information. Whether you have a specific question about a programming language, need help troubleshooting a technical issue, or want to learn more about a new technology, ChatGPT can provide you with the answers you need in a matter of seconds. This can save you valuable time that you can then invest in furthering your skills and knowledge.

Another way in which ChatGPT can enhance your tech skills is by serving as a virtual mentor. By engaging with ChatGPT on a regular basis, you can benefit from its vast database of knowledge and experience, gaining valuable insights and advice that can help you overcome challenges and improve your abilities. ChatGPT can help you set goals, track your progress, and provide you with personalized recommendations to help you reach your full potential as a tech professional.

Furthermore, ChatGPT can help you stay up to date with the latest developments in the tech industry. By asking ChatGPT about trending topics, new technologies, and emerging trends, you can ensure that you are always well-informed and prepared for whatever the future may hold. This can give you a competitive edge in the tech world and help you stand out as a knowledgeable and forward-thinking professional.


In conclusion, ChatGPT is a powerful tool that can help you enhance your tech skills in a variety of ways. By providing you with instant access to information, serving as a virtual mentor, and helping you stay up to date with the latest industry trends, ChatGPT can help you unlock your full potential as a tech-savvy individual. So why wait? Start using ChatGPT today and take your tech skills to the next level!

02

## Chapter 2: Getting Started with ChatGPT

### **Setting Up Your ChatGPT Account**

Setting up your ChatGPT account is the first step towards unlocking the full potential of this powerful AI tool. In this subchapter, we will guide you through the process of creating your account and configuring it to suit your needs. Whether you are a seasoned tech enthusiast or a newbie looking to harness the power of ChatGPT, this guide will help you get started on the right foot.



To begin, visit the ChatGPT website and click on the "Sign up" button. You will be prompted to enter your email address and create a password for your account. Make sure to choose a strong password that is unique to your ChatGPT account to ensure the security of your data. Once you have completed the sign-up process, you will receive a verification email to confirm your account. Click on the link in the email to verify your account and log in to ChatGPT.

After logging in, take some time to explore the settings and customization options available in your ChatGPT account. You can personalize your account by adding a profile picture, setting your preferred language, and adjusting the theme of the interface. These small tweaks can make a big difference in how you interact with ChatGPT and enhance your overall user experience.

Next, familiarize yourself with the various features and capabilities of ChatGPT. From generating text to answering questions and providing recommendations, ChatGPT offers a wide range of functionalities that can be tailored to your specific needs. Experiment with different prompts and commands to see how ChatGPT responds and discover new ways to leverage its AI technology in your daily tasks.


Finally, don't forget to connect with the ChatGPT community to share tips and tricks, ask for advice, and stay updated on the latest developments in AI technology. By joining forums, online groups, and social media channels dedicated to ChatGPT enthusiasts, you can tap into a wealth of knowledge and expertise that will help you make the most of this innovative tool. Remember, the key to mastering ChatGPT lies in continuous learning and experimentation, so don't be afraid to push the boundaries of what is possible with this cuttingedge AI technology.

#### **Navigating the ChatGPT Interface**

15

Navigating the ChatGPT interface is key to unlocking its full potential and harnessing its mind-bending capabilities. In this subchapter, we will delve into the various features and tools available within the ChatGPT interface that will help you get the most out of this powerful AI tool.

When you first log into ChatGPT, you will be greeted by a clean and user-friendly interface. The main chat window is where you can type in your prompts and engage in conversations with the AI. On the right-hand side of the screen, you will find a menu that houses additional features such as settings, history, and help resources. Familiarizing yourself with these options will make it easier to navigate the interface and access the tools you need.



16

One of the most useful features within the ChatGPT interface is the ability to save and load conversations. This allows you to pick up where you left off in a conversation or revisit previous interactions with the AI. By saving conversations, you can also track your progress and refer back to important information shared during your chats. This feature is especially handy for those who use ChatGPT for research or project management purposes.

Another valuable tool within the ChatGPT interface is the ability to customize the AI's responses. By using the "settings" menu, you can adjust parameters such as response length, tone, and creativity level. This allows you to tailor the AI's output to better suit your needs and preferences. Experimenting with these settings can lead to more personalized and engaging conversations with ChatGPT.

In addition to customization options, the ChatGPT interface also offers a range of built-in prompts and templates to help spark ideas and guide your conversations. These prompts cover a variety of topics and scenarios, making it easy to get started with ChatGPT even if you're unsure of what to talk about. Utilizing these prompts can help you overcome writer's block and keep the conversation flowing smoothly. Overall, mastering the ChatGPT interface is essential for anyone looking to leverage its mind-bending capabilities to their fullest potential. By familiarizing yourself with the various features and tools available within the interface, you can enhance your interactions with the AI and unlock new possibilities for creativity and productivity.

### **Customizing Your ChatGPT Experience**

In this subchapter, we will explore the various ways in which you can customize your ChatGPT experience to make it even more mind-bending and tailored to your specific needs. By taking advantage of these customization options, you can unlock new possibilities and enhance your interactions with ChatGPT.

One of the first things you can do to customize your ChatGPT experience is to adjust the language model settings. By fine-tuning the language model settings, you can tailor ChatGPT's responses to better suit your preferences and communication style. Whether you prefer a more formal tone or a more casual one, tweaking the language model settings can help ChatGPT better understand and respond to your input.

Another way to customize your ChatGPT experience is by creating custom prompts and responses. By providing ChatGPT with specific prompts and responses, you can train it to generate more accurate and relevant answers to your questions. This can be especially useful if you have specific topics or themes that you frequently discuss with ChatGPT, as it can help improve the quality of the conversations you have with the AI.

Additionally, you can customize your ChatGPT experience by integrating it with other tools and platforms. By connecting ChatGPT to other apps and services, you can unlock new functionalities and streamline your workflow. For example, you can integrate ChatGPT with your email client to help draft responses more quickly, or connect it to your calendar to schedule meetings and appointments.

Lastly, you can further customize your ChatGPT experience by experimenting with different conversation styles and prompts. By trying out new approaches and techniques, you can discover new ways to engage with ChatGPT and push the boundaries of what is possible with AI. Whether you're looking to have more indepth discussions, play games, or simply have some fun, experimenting with different conversation styles can help you get the most out of your interactions with ChatGPT.

03

### Chapter 3: Advanced ChatGPT Features

# Using Commands and Shortcuts

In the world of technology, efficiency is key. One way to boost your productivity and streamline your workflow is by mastering the art of using commands and shortcuts.

Whether you're a seasoned tech wizard or just dipping your toes into the world of ChatGPT, knowing how to navigate commands and shortcuts can make a world of difference in your experience.

When it comes to ChatGPT, commands are your best friend. These simple text inputs can help you perform a variety of tasks, from changing settings to executing specific actions. By familiarizing yourself with the various commands available, you can quickly become a ChatGPT power user. Some common commands include "/help" to access a list of available commands, "/settings" to customize your ChatGPT experience, and "/clear" to start fresh with a clean slate.

Shortcuts are another handy tool in your ChatGPT arsenal. These quick keyboard combinations can save you time and effort when navigating the platform. Whether you're looking to quickly switch between conversations or access specific features, shortcuts can help you get there in a flash. Some popular shortcuts include "Ctrl + Enter" to send a message, "Ctrl + C" to copy text, and "Ctrl + V" to paste text.

For the tech-savvy individual, mastering commands and shortcuts can take your ChatGPT experience to the next level. By incorporating these time-saving tools into your daily routine, you can boost your efficiency, streamline your workflow, and impress your colleagues with your tech prowess. So why wait? Dive into the world of commands and shortcuts today and unlock the full potential of ChatGPT.

In this subchapter, we will explore some of the most useful commands and shortcuts for navigating ChatGPT like a pro. From basic commands for managing your conversations to advanced shortcuts for performing complex tasks, we've got you covered. So grab your keyboard, fire up ChatGPT, and get ready to revolutionize your chat experience with the power of commands and shortcuts.

### **Leveraging ChatGPT Plugins**

In the world of artificial intelligence and chatbots, ChatGPT has quickly risen to the top as one of the most powerful tools available. With its ability to generate human-like text responses, ChatGPT has revolutionized the way we interact with technology. One of the key features that sets ChatGPT apart from other chatbots is its extensive library of plugins. These plugins allow users to customize their chatbot experience and leverage additional functionality to make their conversations even more engaging and dynamic.

When it comes to leveraging ChatGPT plugins, the possibilities are endless. Whether you want to add emojis to your responses, generate code snippets, or even play text-based games with your chatbot, there is a plugin for just about anything you can imagine. By taking advantage of these plugins, you can truly unlock the full potential of ChatGPT and create a unique and personalized experience for yourself and your users.

One popular plugin that many techsavvy individuals have found particularly useful is the translation plugin. With this plugin, you can easily translate text from one language to another, making it easier to communicate with people from around the world. This can be especially helpful for those who work in global teams or have international clients, as it allows for seamless communication without the need for a human translator.

Another valuable plugin for tech-savvy individuals is the code generation plugin. This plugin allows you to quickly generate code snippets for various programming languages, making it easier to share code examples or troubleshoot technical issues with your chatbot. Whether you're a seasoned developer or just getting started with coding, this plugin can save you time and streamline your workflow.

In conclusion, leveraging ChatGPT plugins is a game-changer for those looking to take their chatbot experience to the next level. By exploring the wide range of plugins available and experimenting with different combinations, you can create a truly unique and dynamic chatbot that meets your specific needs and preferences. Whether you're looking to streamline your workflow, improve communication with international clients, or simply have fun with your chatbot, there is a plugin out there to help you achieve your goals. So why wait? Start exploring the world of ChatGPT plugins today and see how they can enhance your tech-savvy chatbot experience.

# **Exploring Hidden ChatGPT Features**



Are you ready to take your ChatGPT experience to the next level? In this subchapter, we will delve into some of the hidden features of ChatGPT that will truly blow your mind. These features are not widely known, but once you discover them, you will wonder how you ever lived without them. Get ready to explore the hidden gems of ChatGPT and unlock its full

One of the most intriguing hidden features of ChatGPT is its ability to generate code snippets. Yes, you heard that right! ChatGPT can help you write code for your projects by simply providing it with a description of what you need. Whether you are a seasoned programmer or just starting out, this feature can save you valuable time and effort. Say goodbye to endless hours of debugging and let ChatGPT do the heavy lifting for you.

Another hidden gem of ChatGPT is its multilingual capabilities. Not only can ChatGPT converse with you in multiple languages, but it can also help you translate text from one language to another. Whether you are working on a global project or simply want to brush up on your language skills, ChatGPT has got you covered. Say goodbye to language barriers and hello to seamless communication with ChatGPT by your side.


Do you ever find yourself struggling to come up with creative ideas or solutions to a problem? Look no further than ChatGPT's brainstorming feature. By simply providing ChatGPT with a prompt or topic, it can help you generate a variety of ideas and suggestions to get your creative juices flowing. Whether you are working on a new project or simply looking for inspiration, ChatGPT's brainstorming feature is sure to spark your imagination.

If you are a fan of storytelling, you will love ChatGPT's storytelling feature. Simply provide ChatGPT with a prompt or theme, and it can help you generate a captivating story or narrative. Whether you are a writer looking for inspiration or simply want to entertain yourself with a good story, ChatGPT's storytelling feature is sure to impress. Say goodbye to writer's block and hello to endless storytelling possibilities with ChatGPT at your fingertips.

In conclusion, ChatGPT is truly a powerhouse of features that can revolutionize the way you work and interact with AI. By exploring its hidden features, you can unlock its full potential and take your ChatGPT experience to new heights. Whether you are a seasoned tech-savvy individual or simply looking to expand your mind-bending ChatGPT tips, these hidden features are sure to impress and inspire you. So what are you waiting for? Dive into the world of ChatGPT and discover all that it has to offer.


04

## Chapter 4: Mind Bending ChatGPT Tips



### **Enhancing Your ChatGPT Conversations**

In this subchapter, we will explore various techniques and strategies to enhance your ChatGPT conversations and take them to the next level. By incorporating these tips and tricks into your interactions with ChatGPT, you can elevate the quality of your conversations and achieve more meaningful and engaging exchanges.




One way to enhance your ChatGPT conversations is to provide the AI with more context and information. By giving ChatGPT additional details about the topic you are discussing or the context of your conversation, you can help the AI generate more relevant and accurate responses. This can lead to more coherent and insightful conversations that feel more natural and engaging.

Another tip for enhancing your ChatGPT conversations is to ask open-ended questions. Instead of asking simple yes or no questions, try to ask questions that require more thought and elaboration from the AI. This can lead to more indepth and interesting conversations that help you explore different perspectives and ideas.

Additionally, consider using prompts and cues to guide the direction of your conversations with ChatGPT. By providing the AI with specific prompts or cues, you can steer the conversation towards topics that interest you and keep it on track. This can help you have more focused and productive interactions with ChatGPT.


Lastly, don't be afraid to experiment and have fun with your ChatGPT conversations. Try out different conversation styles, topics, and approaches to see what works best for you. By being creative and open-minded in your interactions with ChatGPT, you can discover new ways to engage with the AI and make the most of your conversations.

### **Improving ChatGPT Accuracy**



In the world of artificial intelligence, ChatGPT has emerged as a powerful tool for generating human-like text responses. However, like any AI model, ChatGPT is not perfect and can sometimes produce inaccurate or nonsensical responses. In this subchapter, we will explore some strategies for improving the accuracy of ChatGPT and getting the most out of this powerful tool.

One way to improve the accuracy of ChatGPT is to provide it with more context. ChatGPT works by analyzing the text input it receives and generating a response based on that input. By giving ChatGPT more information to work with, you can help it generate more accurate and relevant responses. This can be done by providing additional context in the form of previous messages or background information.



Another strategy for improving ChatGPT accuracy is to fine-tune the model. Fine-tuning involves training the model on specific data or tasks to improve its performance in those areas. By fine-tuning ChatGPT on a specific dataset or set of prompts, you can tailor the model to generate more accurate responses for a particular task or domain.

Additionally, it is important to carefully curate the data that ChatGPT is trained on. The quality of the training data can have a significant impact on the accuracy of the model. By ensuring that the training data is diverse, relevant, and high-quality, you can help ChatGPT generate more accurate responses.

Furthermore, it is essential to evaluate and iteratively improve the performance of ChatGPT. This can be done by testing the model on a variety of inputs and analyzing the quality of its responses. By identifying patterns of inaccuracy or areas for improvement, you can make targeted adjustments to the model to enhance its accuracy over time.

In conclusion, by providing more context, fine-tuning the model, curating high-quality training data, and iteratively improving its performance, you can significantly enhance the accuracy of ChatGPT. With these strategies in mind, you can unlock the full potential of this powerful tool and leverage it to generate more accurate and relevant text responses in your conversations and interactions.

#### **Personalizing Your ChatGPT Interactions**

One of the most exciting aspects of using ChatGPT is the ability to personalize your interactions with the AI. By customizing your conversations, you can create a more engaging and unique experience that reflects your personality and interests. Here are some tips and tricks for personalizing your ChatGPT interactions to make them truly mind-bending.

- 1. Customize your chat style: ChatGPT offers different chat styles that you can choose from to tailor the AI's responses to your preferences. Whether you prefer a more formal tone or a casual conversational style, you can select the chat style that best suits your personality. Experiment with different styles to see which one resonates with you the most and enhances your interactions with ChatGPT.
- 2. Provide context: To make your conversations with ChatGPT more meaningful and engaging, provide the AI with context about yourself and your interests. By sharing information about your hobbies, favorite movies, or recent experiences, you can help ChatGPT generate more relevant and personalized responses. This will not only make the interactions more enjoyable for you but also deepen the connection between you and the AI.
- 3. Use custom prompts: Instead of relying on generic prompts, try creating custom prompts that reflect your unique interests and preferences. By asking ChatGPT specific questions or providing it with prompts related to niche topics that you are passionate about, you can spark more interesting and insightful conversations. This will challenge the AI to think outside the box and provide you with responses that are tailored to your individual tastes.

- 4. Experiment with creative inputs: Get creative with the inputs you provide to ChatGPT to see how the AI responds to unconventional or imaginative prompts. Try asking ChatGPT to generate a poem, come up with a new recipe, or tell you a bedtime story. By pushing the boundaries of the AI's capabilities and exploring different types of interactions, you can unlock new possibilities and discover surprising insights that will truly bend your mind.
- 5. Keep it fun and playful: Above all, remember to keep your interactions with ChatGPT fun and playful. Experiment with humor, sarcasm, and wit to see how the AI responds to different tones and emotions. By injecting a sense of playfulness into your conversations, you can turn your interactions with ChatGPT into a delightful and entertaining experience that will leave you feeling inspired and amazed. Personalizing your ChatGPT interactions is a creative and rewarding process that allows you to connect with the AI in a deeper and more meaningful way. By following these tips and tricks, you can transform your conversations with ChatGPT into mind-bending experiences that reflect your unique personality and interests. So go ahead and unleash your creativity, experiment with different approaches, and have fun exploring the limitless possibilities of ChatGPT.


**05** 

## Chapter 5: ChatGPT Hacks for Tech Savvy Users

### Integrating ChatGPT with Tech Tools

In today's fast-paced technological landscape, integrating ChatGPT with various tech tools can greatly enhance productivity and efficiency. Whether you're a seasoned tech savvy individual or just dipping your toes into the world of AI, leveraging ChatGPT with other tools can take your projects to the next level. In this subchapter, we will explore some innovative ways to integrate ChatGPT with tech tools to unlock its full potential.


One of the most popular tech tools to integrate with ChatGPT is project management software. By incorporating ChatGPT into platforms like Trello or Asana, you can streamline communication, brainstorming, and task delegation within your team.



ChatGPT can generate ideas, outline project plans, and even provide feedback on progress, making it an invaluable asset for project management.

Another tech tool that pairs seamlessly with ChatGPT is code editors. Developers can use ChatGPT to generate code snippets, troubleshoot errors, and even brainstorm new features for their projects. By integrating ChatGPT with code editors like Visual Studio Code or Atom, developers can enhance their coding workflow and boost their productivity.

For content creators, integrating
ChatGPT with writing tools like
Grammarly or Hemingway can elevate
the quality of their work. ChatGPT can
help generate creative ideas, improve
sentence structure, and enhance
overall readability. By combining
ChatGPT with writing tools, content
creators can produce high-quality
content in less time, allowing them to
focus on other aspects of their
projects.



Furthermore, integrating ChatGPT with presentation tools like PowerPoint or Keynote can revolutionize the way you create and deliver presentations. ChatGPT can help generate engaging content, suggest visual elements, and even provide feedback on presentation delivery. By incorporating ChatGPT into presentation tools, you can captivate your audience and leave a lasting impression with your presentations.

In conclusion, integrating ChatGPT with various tech tools can open up a world of possibilities for tech savvy individuals looking to enhance their projects. Whether you're a developer, content creator, or project manager, leveraging ChatGPT with tools like project management software, code editors, writing tools, and presentation software can streamline your workflow and boost your productivity. By experimenting with different integrations, you can uncover unique ways to harness the power of ChatGPT and take your projects to new heights.

### **Automating Tasks with ChatGPT**

In this subchapter, we will explore how ChatGPT can be leveraged to automate various tasks, making your workflow more efficient and productive. ChatGPT is a powerful tool that can be used to streamline repetitive tasks and save time, allowing you to focus on more important aspects of your work.

One way to automate tasks with ChatGPT is by creating custom prompts that trigger specific actions. For example, you can set up a prompt that prompts ChatGPT to generate a list of tasks for the day, or to create a summary of a meeting. By providing ChatGPT with the right prompts, you can train it to perform tasks that are tailored to your specific needs.

Another way to automate tasks with ChatGPT is by integrating it with other tools and platforms. ChatGPT can be integrated with popular productivity tools such as Trello, Asana, and Slack, allowing you to automate tasks and streamline workflows across different platforms. By integrating ChatGPT with your favorite tools, you can create a seamless workflow that is tailored to your needs.

ChatGPT can also be used to automate customer service tasks, such as responding to common inquiries or providing support to customers. By training ChatGPT to respond to common customer queries, you can save time and resources, allowing your team to focus on more complex issues. ChatGPT can also be used to generate personalized responses to customer inquiries, allowing you to provide a more personalized and efficient customer service experience.

Overall, automating tasks with ChatGPT can help you save time, increase productivity, and streamline workflows. By leveraging the power of ChatGPT, you can automate repetitive tasks, integrate with other tools and platforms, and provide efficient customer service. Whether you are a business owner, a developer, or a tech enthusiast, ChatGPT can help you automate tasks and achieve more in less time.

## **Collaborating with ChatGPT in Tech Projects**

In today's fast-paced tech world, collaboration is key to success. One of the most exciting developments in recent years is the use of Al-powered tools like ChatGPT to enhance collaboration in tech projects. ChatGPT is a powerful language model that can assist with a wide range of tasks, from generating code snippets to providing insights on complex technical issues. By leveraging ChatGPT in your tech projects, you can streamline your workflow, improve communication, and unlock new possibilities for innovation.



One of the key benefits of collaborating with ChatGPT in tech projects is its ability to generate code snippets quickly and accurately. Whether you're working on a web development project or a machine learning algorithm, ChatGPT can help you generate code that meets your specifications in a fraction of the time it would take manually. This can save you valuable time and resources, allowing you to focus on more strategic aspects of your project.

Another advantage of collaborating with ChatGPT is its ability to provide insights on complex technical issues. If you're struggling to solve a particularly challenging problem or understand a new concept, ChatGPT can help by providing explanations, examples, and resources to guide you in the right direction. This can be especially helpful for tech-savvy individuals who want to deepen their understanding of a particular topic or improve their problem-solving skills.

Furthermore, collaborating with ChatGPT in tech projects can improve communication and collaboration among team members. By using ChatGPT as a virtual assistant, team members can easily share information, ask questions, and provide feedback in a clear and concise manner. This can help streamline communication, reduce misunderstandings, and ensure that everyone is on the same page throughout the project.

In conclusion, collaborating with ChatGPT in tech projects can unlock new possibilities for innovation, streamline workflow, improve communication, and enhance problem-solving skills. By leveraging the power of AI-powered tools like ChatGPT, tech-savvy individuals can take their projects to the next level and achieve greater success in their endeavors. Whether you're a seasoned developer or a tech enthusiast looking to expand your skills, ChatGPT can be a valuable ally in your quest for knowledge and innovation.


06

# Chapter 6: Troubleshooting ChatGPT Issues


### Common ChatGPT Problems and Solutions

In the world of AI-powered chatbots, ChatGPT has emerged as a popular choice for developers and tech enthusiasts alike. However, like any other technology, ChatGPT comes with its own set of problems and challenges. In this subchapter, we will delve into some of the most common issues faced by users of ChatGPT and provide practical solutions to overcome them.

One of the most frequent complaints from users is the tendency of ChatGPT to generate irrelevant or nonsensical responses. This can be frustrating, especially when trying to have a meaningful conversation with the chatbot. One solution to this problem is to provide ChatGPT with more context and specific information. By giving the chatbot clear guidelines and parameters to work within, you can improve the quality of its responses and steer the conversation in a more productive direction.



Another common problem with ChatGPT is its tendency to repeat itself or provide redundant information. This can make the conversation feel stale and uninteresting for the user. To combat this issue, try introducing new topics or prompts to keep the chatbot engaged and prevent it from falling into a repetitive loop. By keeping the conversation dynamic and varied, you can ensure a more engaging and satisfying experience for both you and the chatbot.




Furthermore, some users have reported difficulties in getting ChatGPT to understand and respond appropriately to complex or nuanced queries. In such cases, it can be helpful to break down your questions into smaller, more digestible chunks for the chatbot to process. By simplifying your queries and providing clear, concise information, you can help ChatGPT better grasp the nuances of your request and generate more accurate and relevant responses.

Additionally, users have also encountered issues with ChatGPT's ability to maintain consistency and coherence in longer conversations. To address this challenge, try structuring your interactions with the chatbot in a more organized and logical manner. By establishing clear goals and objectives for each exchange, you can help ChatGPT stay on track and deliver more coherent and cohesive responses throughout the conversation.


In conclusion, while ChatGPT offers a wealth of opportunities for engaging and interactive conversations, it is not without its share of challenges. By understanding and addressing the common problems faced by users of ChatGPT, you can enhance your experience with the chatbot and unlock its full potential as a powerful tool for communication and collaboration. With the right strategies and techniques in place, you can overcome any obstacles that may arise and harness the true power of ChatGPT for mind-bending conversations and interactions.

### **Dealing with ChatGPT Errors**



In the world of artificial intelligence, ChatGPT has become a popular tool for creating realistic and engaging conversations. However, like any technology, ChatGPT is not without its flaws. In this subchapter, we will explore common errors that users may encounter while using ChatGPT and provide tips on how to effectively deal with them.

One of the most common errors that users may come across when using ChatGPT is the generation of nonsensical or irrelevant responses. This can be frustrating, especially when trying to have a meaningful conversation. One way to address this issue is to provide ChatGPT with more context and information. By giving ChatGPT specific details or examples, you can help guide the conversation in a more coherent direction.



Another common error that users may encounter is the generation of repetitive responses. This can make the conversation feel stale and uninteresting. To combat this issue, try introducing new topics or asking open-ended questions to prompt ChatGPT to generate more varied responses. Additionally, providing feedback to ChatGPT on its responses can help improve the quality of its output over time.

Sometimes, users may experience technical glitches or errors while using ChatGPT. If you encounter any technical issues, such as slow response times or error messages, try refreshing the page or restarting the application. If the problem persists, reach out to the platform's support team for assistance.

In conclusion, while ChatGPT is a powerful tool for creating engaging conversations, it is not without its errors. By being aware of common issues and implementing the tips provided in this subchapter, you can effectively deal with ChatGPT errors and enhance your overall experience with the technology. Remember, practice makes perfect, so don't be discouraged by setbacks and keep experimenting with different approaches to get the most out of ChatGPT.

### **Contacting ChatGPT Support**

In the world of ChatGPT, sometimes things don't go as smoothly as we'd like. Whether you're experiencing technical difficulties or just need some guidance on how to make the most of this powerful tool, the ChatGPT Support team is there to help. In this subchapter, we'll discuss the best ways to contact ChatGPT Support and get the assistance you need.

First and foremost, it's important to know that ChatGPT Support is available 24/7 to assist you with any questions or issues you may have. The easiest way to contact them is through the ChatGPT website, where you'll find a dedicated support page with helpful resources and information on how to get in touch. You can also reach out to them via email or through the ChatGPT app itself.

When reaching out to ChatGPT Support, it's important to provide as much detail as possible about the issue you're experiencing. This will help the support team quickly diagnose the problem and provide you with an effective solution. Whether it's a specific error message you're seeing or a general question about how to use a certain feature, the more information you can provide, the better.

If you're not getting the assistance you need through traditional channels, don't hesitate to reach out to ChatGPT Support on social media. Many companies now offer support through platforms like Twitter and Facebook, where you can quickly connect with a support representative and get the help you need in real-time. This can be especially useful if you're experiencing a time-sensitive issue and need immediate assistance.

In conclusion, contacting ChatGPT Support is a straightforward process that can help you quickly resolve any issues or questions you may have. By providing detailed information about the problem you're experiencing and reaching out through multiple channels, you can ensure that you get the help you need in a timely manner. So don't hesitate to reach out to ChatGPT Support whenever you need assistance – they're there to help you make the most of this powerful tool.

07

# Chapter 7: ChatGPT Security Tips

### Protecting Your Data Privacy with ChatGPT


In this subchapter, we will delve into the importance of protecting your data privacy while using ChatGPT. With the increasing concerns about data breaches and privacy violations, it is crucial for tech-savvy individuals to take proactive measures to safeguard their personal information. ChatGPT, while a powerful tool for generating human-like text, can also pose risks if not used responsibly.

One of the first steps in protecting your data privacy with ChatGPT is to be mindful of the information you share with the AI model. Avoid sharing sensitive personal details such as your full name, address, phone number, or financial information. While ChatGPT is designed to respect user privacy, it is always better to err on the side of caution and refrain from divulging unnecessary information.

Another important tip for safeguarding your data privacy with ChatGPT is to use the tool in a secure environment. Ensure that you are connected to a secure network and that your device has up-to-date security measures in place. Avoid using ChatGPT on public Wi-Fi networks or shared devices, as these can increase the risk of data interception and unauthorized access. Additionally, consider using pseudonyms or aliases when interacting with ChatGPT to further protect your identity. By using a different name or username, you can maintain a level of anonymity while still enjoying the benefits of the AI tool. This simple step can help prevent potential data leaks or privacy breaches that may arise from using your real identity.

Finally, it is essential to regularly review and update your privacy settings on ChatGPT to ensure that your data is being protected to the best of your ability. Stay informed about any changes or updates to the platform's privacy policy and adjust your settings accordingly. By taking these proactive measures, you can enjoy using ChatGPT while minimizing the risks to your data privacy.

### **Securing Your ChatGPT Account**



In today's digital age, cybersecurity is more important than ever. As a techsavvy individual who uses ChatGPT regularly, it's crucial to take steps to secure your account and protect your personal information. In this subchapter, we will discuss some tips and tricks for securing your ChatGPT account to ensure that your data remains safe and private.

One of the first steps you can take to secure your ChatGPT account is to enable two-factor authentication (2FA). This additional layer of security requires you to enter a code sent to your phone or email in addition to your password when logging in. By enabling 2FA, you can prevent unauthorized access to your account even if your password is compromised.

Another important security measure is to use a strong and unique password for your ChatGPT account. Avoid using easily guessable passwords such as "123456" or "password." Instead, create a complex password with a combination of letters, numbers, and special characters. Additionally, consider using a password manager to securely store and generate strong passwords for all your online accounts.

It's also essential to keep your ChatGPT account information up to date. Regularly review and update your account settings, including your email address and password. Be cautious of phishing emails or messages that may attempt to trick you into revealing your login credentials. When in doubt, contact ChatGPT support directly to verify the authenticity of any communications.

To further protect your ChatGPT account, consider limiting the amount of personal information you share on the platform. Be mindful of the data you input into the chat interface and avoid sharing sensitive information such as your full name, address, or financial details. Remember that ChatGPT is a powerful tool, but it's essential to prioritize your privacy and security while using it.

By following these tips and tricks for securing your ChatGPT account, you can enjoy peace of mind knowing that your data is safe and protected. As a tech-savvy individual, it's important to stay vigilant and proactive when it comes to cybersecurity. Implementing these security measures will help you make the most of ChatGPT while safeguarding your personal information from potential threats.

#### **Safeguarding Against ChatGPT Threats**

In the world of ChatGPT and artificial intelligence, it's important to be aware of potential threats and vulnerabilities that could compromise your data and privacy. In this subchapter, we'll discuss some key strategies for safeguarding against ChatGPT threats to ensure that you can continue to enjoy the benefits of this powerful tool without putting yourself at risk.

One of the first steps to safeguarding against ChatGPT threats is to carefully review the permissions and access levels that you grant to the AI model. Make sure that you only provide it with the minimum amount of information necessary to perform its tasks, and avoid sharing any sensitive or personal data that could be exploited by malicious actors. By taking control of your data and limiting the AI's access, you can significantly reduce the risk of potential threats.

Another important safeguarding measure is to regularly update and patch your ChatGPT software to ensure that any known vulnerabilities are addressed promptly. Hackers are constantly evolving their tactics, so it's crucial to stay one step ahead by keeping your software up to date. Additionally, be cautious when downloading third-party plugins or extensions for ChatGPT, as these could potentially introduce new vulnerabilities into your system.

It's also advisable to use strong encryption and secure communication protocols when interacting with ChatGPT, especially if you're exchanging sensitive information or conducting important transactions. By encrypting your data and ensuring that your communications are secure, you can protect yourself against potential eavesdropping or interception by malicious actors. Additionally, consider using a reputable virtual private network (VPN) to further enhance your online privacy and security.

Finally, remember to practice good cyber hygiene by regularly monitoring your ChatGPT interactions and being vigilant for any signs of suspicious activity. If you notice anything out of the ordinary or if you suspect that your system may have been compromised, don't hesitate to seek help from a cybersecurity professional. By staying informed, proactive, and cautious, you can effectively safeguard against ChatGPT threats and enjoy the benefits of this powerful tool with peace of mind.

08

Chapter 8: Conclusion and Future of ChatGPT Hacks

## Recap of ChatGPT Tips and Tricks

In this subchapter, we will recap some of the most valuable tips and tricks for maximizing your use of ChatGPT.

Whether you are a seasoned user or just getting started, these strategies will help you take your conversations to the next level and truly unlock the potential of this powerful tool.

One key tip to keep in mind is to always provide clear and concise prompts when interacting with ChatGPT. By giving specific instructions and asking focused questions, you can guide the AI to generate more relevant and accurate responses. Avoid vague or openended prompts, as they can lead to confusing or off-topic results.

Another important strategy is to use the built-in tools and features of ChatGPT to your advantage. Take advantage of the formatting options, such as bullet points or numbered lists, to organize your conversations and make them easier to read. You can also use the summarization feature to condense long responses or extract key information from a lengthy conversation.

Additionally, experiment with different temperature settings to adjust the creativity and randomness of ChatGPT's responses. Lower temperatures will produce more predictable and coherent answers, while higher temperatures will result in more imaginative and unpredictable outputs. Finding the right balance for your specific needs and preferences can greatly enhance the quality of your interactions.

Lastly, don't be afraid to explore and push the boundaries of ChatGPT's capabilities. Try incorporating images, links, or other multimedia elements into your conversations to see how the AI responds. By thinking outside the box and experimenting with new ideas, you can discover innovative ways to leverage ChatGPT and create truly mind-bending conversations.

### Looking Ahead to the Future of ChatGPT


As we look ahead to the future of ChatGPT, the possibilities are truly endless. With advancements in artificial intelligence and natural language processing, we can expect ChatGPT to become even more intuitive and intelligent. The team behind ChatGPT is constantly working on improving the model and adding new features to enhance the user experience.




From more accurate responses to better understanding context and tone, the future of ChatGPT is bright.

One exciting development to look forward to is the integration of ChatGPT with other AI technologies. Imagine being able to seamlessly switch between different AI models to get the best possible response to your query. This integration will not only improve the accuracy of ChatGPT but also expand its capabilities to handle more complex tasks. The future of ChatGPT is all about collaboration and synergy with other AI systems.

Another important aspect of the future of ChatGPT is personalization. As the model continues to learn from user interactions, it will become better at understanding individual preferences and tailoring responses accordingly. This level of personalization will make ChatGPT even more useful for users, whether they are looking for information, advice, or just want to have a casual conversation. The future of ChatGPT is all about making the user experience more personalized and engaging.



One of the most exciting possibilities for ChatGPT in the future is its potential to revolutionize customer service. With its ability to understand natural language and provide accurate responses, ChatGPT could become a valuable tool for businesses looking to improve their customer support. Imagine being able to chat with a virtual assistant powered by ChatGPT that can quickly and efficiently address customer inquiries and provide solutions to problems. The future of ChatGPT is all about making customer service more efficient and effective.



In conclusion, the future of ChatGPT is bright and full of exciting possibilities. From improved accuracy and personalization to integration with other AI technologies and revolutionizing customer service, there are endless opportunities for this powerful tool. As the team behind ChatGPT continues to innovate and improve the model, we can expect even more mind-bending tips and tricks to emerge in the future. The tech-savvy audience can look forward to an even more intelligent and intuitive ChatGPT experience in the years to come.

### Final Thoughts on ChatGPT for Tech Savvy Users

In wrapping up our exploration of ChatGPT for tech-savvy users, it's clear that this powerful tool offers endless possibilities for those looking to push the boundaries of what AI can do. From generating code snippets to brainstorming new project ideas, ChatGPT has proven itself to be a valuable resource for those in the tech industry. By harnessing the full potential of this AI, users can streamline their workflows, enhance their creativity, and even discover new solutions to complex problems.

One of the key takeaways from our journey with ChatGPT is the importance of experimenting and pushing the limits of what is possible. By testing out different prompts, tweaking parameters, and exploring new use cases, tech-savvy users can uncover hidden gems and unlock the full potential of this AI tool. Don't be afraid to think outside the box and try something unconventional – you never know what groundbreaking insights you might stumble upon.

Another crucial aspect to keep in mind when using ChatGPT is the importance of data privacy and security. As tech-savvy users, it's essential to be vigilant about the information we share with AI systems and to take steps to protect our data from potential breaches. By being mindful of best practices for data security and privacy, we can ensure that our interactions with ChatGPT remain safe and secure.

Ultimately, ChatGPT is a powerful tool that holds immense potential for techsavvy users looking to take their projects to the next level. By leveraging the capabilities of this AI, users can streamline their workflows, boost their productivity, and unlock new possibilities for innovation. With the right mindset and a willingness to experiment, the sky's the limit when it comes to what you can achieve with ChatGPT.

In conclusion, ChatGPT is a game-changer for tech-savvy individuals in the world of AI and technology. By harnessing the power of this tool, users can revolutionize the way they work, think, and create. With a little creativity and a lot of experimentation, the possibilities are truly endless. So go forth, tech-savvy readers, and unleash the full potential of ChatGPT in your projects and endeavors. The future of AI is in your hands.

## **Back Page Title**

Lorem Ipsum is simply dummy text of the printing and typesetting industry. Lorem Ipsum has been the industry's standard dummy text ever since the 1500s, when an unknown printer took a galley of type and scrambled it to make a type specimen book. It has survived not only five centuries, but also the leap into electronic typesetting, remaining essentially unchanged. It was popularised in the 1960s with the release of Letraset sheets containing Lorem Ipsum passages, and more recently with desktop publishing software like Aldus PageMaker including versions of Lorem Ipsum.